

# LT2PRXP-UV405-C | DATASHEET

## High power LED pattern projector, UV, 405 nm





## **SPECIFICATIONS**

#### **Lighting specifications**

Active area diameter	(mm)	17.6
Light color, peak wavelength		UV, 405 nm
Spectral FWHM	(nm)	25
Illuminance, continuos <sup>1</sup>	(klux)	-
Irradiance, continuos <sup>1</sup>	(W/m²)	-
Illuminance, strobe <sup>1</sup>	(klux)	22
Irradiance, strobe <sup>1</sup>	(W/m <sup>2</sup> )	9720

Flectrical	specification	S
		~

Operating mode		Strobe
Power supply mode		Constant current driving
Supply voltage <sup>2</sup>		-
Current <sup>2</sup>		-
Power consumption <sup>2</sup>		-
Peak power consumption <sup>3</sup>	(W)	44.4
Max led forward current <sup>3</sup>	(A)	3
Min pulse duration	(µs)	-
Max pulse duration	(ms)	10
Max duty cycle	(%)	10
Typical pulse delay	(%)	-
Typical jitter	(%)	-

#### **KEY ADVANTAGES**

High efficiency LEDs for sharp edges, superior homogeneity and contrast Built-in driver for continuous and strobe operations 5 PIN M12 Connector with PNP/NPN/analogue dimming input Compatible with standard C-mount lenses up to 1.1" Automatic shutdown in case of overheating Interchangeable projection patterns Compact version available

**LTPRUP series** features high-power LED pattern projectors designed for inline or offline applications including quality control, 3D reconstruction, dimensional measurement, planarity control, robot guidance and alignment applications.

#### **Mechanical specifications**

Mount		С	
Phase adj availability		Yes	
Length	(mm)	67.5	
Width	(mm)	46.0	
Height	(mm)	93.0	
Mass	(g)	199	

#### Environment

Operating temperature	(°C)	0-40
Storage temperature	(°C)	0-50
Operating relative humidity	(%)	20-85, non condensing
Installation		Indoor use only
IP rating		IP30

#### Eye safety

Risk group (CEI EN 62471:2010)

Risk group 3

<sup>1</sup> At pattern emitting surface.

<sup>2</sup> Continuous mode, using the integrated electronic driver.
<sup>3</sup> Strobe mode.

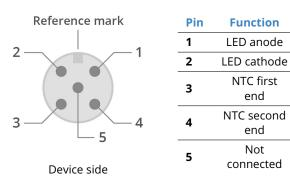
I/O interface

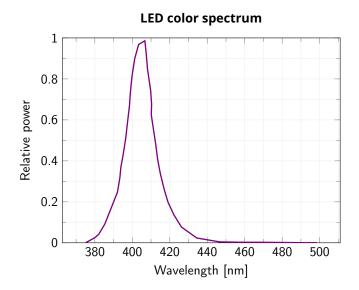
Connector	1x M12 straight plug male connector
Included cable	not included

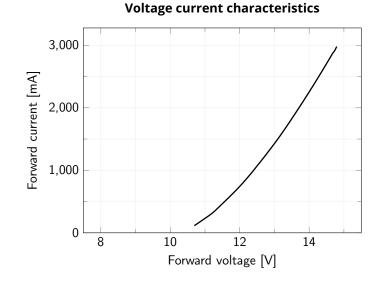
All product specifications and data are subject to change without notice to improve reliability, functionality, design or other. Photos and pictures are for illustration purposes only. Data are reported by design, actual lens performance may vary due to manufacturing tolerances.



#### **CONNECTOR PINOUT**







#### **RECOMMENDED ACCESSORIES**

Opto-Engineering<sup>®</sup> suggests the following accessories to power the camera:

- **CBLTM12-5P-2M**, Illumination cable PVC black, Side 1 M12 female connector 5 poles, Side 2 cable end 2 m
- **CBLTM12-5P-5M**, Illumination cable PVC black, Side 1 M12 female connector 5 poles, Side 2 cable end 5 m
- **CBLTM12-5P-10M**, Illumination cable PVC black, Side 1 M12 female connector 5 poles, Side 2 cable end - 10 m

### **COMPATIBLE PRODUCTS**

Full list of compatible products available here.



A wide selection of innovative machine vision components.

All product specifications and data are subject to change without notice to improve reliability, functionality, design or other. Photos and pictures are for illustration purposes only. Data are reported by design, actual lens performance may vary due to manufacturing tolerances.